INVOICING HOW TO ENTER AN INVOICE IN ARIBA

August 2023



Innovative Lightweighting





Pause Think Act

Nemak is committed to our people, the environment, and the communities we work in





©Nemak | Internal



- <u>Objective</u>: Show on next document fields that need to be fulfill by suppliers to be capable to transfer into Nemak SAP system.
- Initial information
- Reasons that can appear in case is not allowing to invoice
- Partial delivery / Partial invoice
- Supplier profile
- Country rules



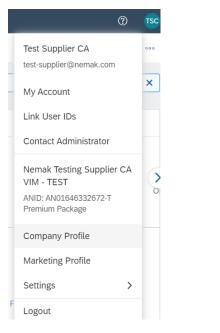


- Supplier Profile Configuration
- <u>Remittance ID / Bank Account</u> <u>Configuration</u>
- Invoicing Process Video
- How to enter an Invoice?
- <u>Credit Memo</u>
- <u>Remittances</u>
- <u>Schedule Payments</u>
- <u>Country Rules Index</u>

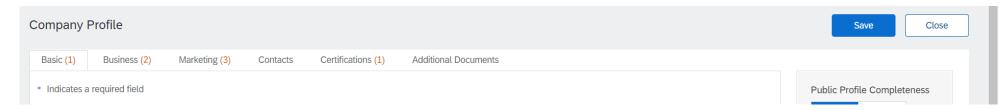
Supplier profile

Tax information

This is fulfilled in Company profile that is in the top – right side of screen.



Then you go to "Business" tab







And then scroll down until "Tax information" appear. There you enter Tax ID that is without country code and VAT ID that includes country code and then finally "Save".

Tax Information			
Tax Classification:	(no value)	~	\sim
Taxation Type:	(no value) 🗸 🗸		
Tax ID:	9372725827	i Do not enter dashes	
State Tax ID:		Do not enter dashes	
Regional Tax ID:		Do not enter dashes	

Tax ID will be shown in the invoice process once you update in the field Supplier Tax ID. This field represent vendor tax number without country code.

Create Invoice		Update Save Exit Next
 Invoice Header 		* Indicates required field Add to Header •
Summary		
Purchase Order: 7700852644	Subtotal: \$24,000.00 USD Total Tax: \$0.00 USD	View/Edit Addresses
Invoice #:* INV-2642-2	Total Gross Amount: \$24,000.00 USD Total Net Amount: \$24,000.00 USD	
Invoice Date:* 23 Sep 2022	Amount Due: \$24,000.00 USD	
Service Description:		
Supplier Tax ID: 9372725827		
Remit To Poland 🗸		



Additionally, if you manage different VAT information, exist option to enter those different address to deliver with different Tax information according to invoice address. Depending on which Country is, then you can create new address as show below.

Addres	is							
		Address 1:*	Günther GmbH					
		Address 2:						
		Postal Code:*	90563	7				
		City: *	Poland					
		State:	Greater Poland	[PL-30] V				
		Country/Region: *	Poland [POL]		~			
\dditio	nal Company Addresses							
	Address Name 1	Add	ress ID	VAT ID	Tax ID	Address	Country/Region	Legal Profile Status**
	Germany			DEU12345		Germany GmbH	Germany Germany	
\bigcirc	Nemak Testing Supplier CA - TEST					Günther GmbH	Poland Greater Poland Poland	
Ļ	Edit Delete	Create						
onfigui	re Supplier Addresses Served by	This Account						Save
Indicates	a required field							
ddress	Name							
		Address Na	me:* Germany	0				
		Address	ID:					
		VAT	ID: DEU12345					
		Tax	ID:					
ddress								
		Addres	s 1:* Germany Gmb	н				
		Addres	s 2:					
		Postal Co	ide:* 90563					
		c	City:* Germany					
			ate: Select		~			
		Country/Reg	ion:* Germany [DEI	oj	~			



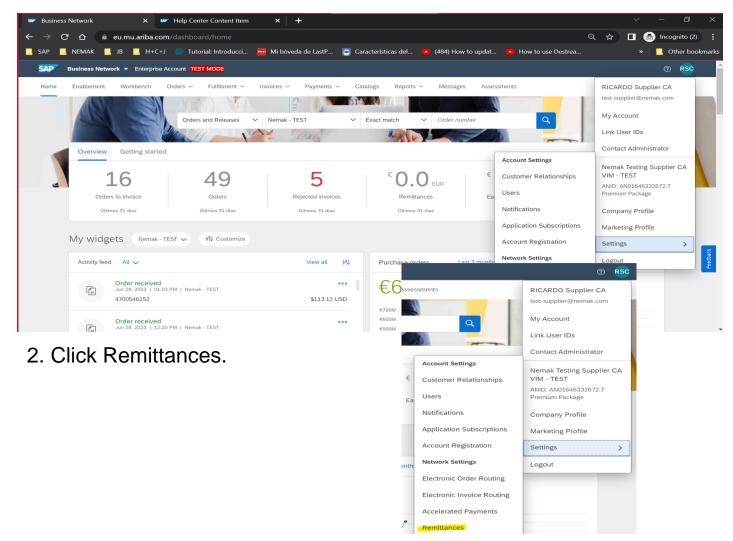
Besides that, for bank detail, you can select in settings for Remittances

Business Network Enterprise Account TEST MODE	Q	⑦ Ts Network Settings				Save
Orders and Releases V All customers V Exact match V Order num	More ~ Test 2 Supplier testsupplier02@vivoconsul ACCOUNT SETTINGS Customer Relationships Users Link User IDs	Electronic Order Routing Electronic Invoice R Indicates a required field Set up early payments auto-acceptance rule EFT/Check Remittances	touting Accelerated Payments Settle	ment Data Deletion Criteria		
erview Getting started	Contact Administrator	r Address †	City Greater Poland	State Greater Poland	Country/Region Poland	Default
	Application Subscriptions Test Supplier 02 ANID: AN01047784258-T	PL17501019	Greater Poland	Greater Poland	Poland	No
27 14 0 °0.0 _{MXN}	Account Registration Premium Package	Remit To 1	Medellín	Antioquia	Colombia	Yes
Orders New orders Rejected invoices Remittances	NETWORK SETTINGS Company Profile	Lette Delete	Create			
Last 31 days Last 31 days Last 31 days Last 31 days	Electronic Order Routing Settings	Notifications				
	Electronic Invoice Routing	eed back				
Widgets All customers 🗸 생 Customize	Accelerated Payments					
	Remittances					
rchase orders Last 3 months ✓ Invoice aging Company profile	Data Deletion Criteria Rule					

There, appear information to be fulfill.



1. In the upper-right corner of the application, click [user initials] > Settings.



Remittance ID Assignment			Î
Customer 1	Remittance ID		
Nemak - TEST		***	
Include Bank Account Inform	nation in invoices.	-	
Payment Methods			
Preferred Payment Method:	Select method 🗸		
ACH		h	
Account Name:			Ľ
Account #:			
Confirm Account #:			
Account Type:	Select account type \checkmark		
ABA:	US Bank Only		
Confirm ABA:	US Bank Only		
Bank Name:			
Branch Name:			-

***Important: In field "Remittance ID" should keep empty "VendorID".

Bank data to be fulfilled is a must in order to pay the invoice.

When supplier creates their invoices they will need to select bank account for receiving payment as this is a mandatory field they will need to maintain bank account details before invoicing as per below screen prints.





3. Click Create in the EFT/Check Remittance section if you don't already have a remit to address.

Business Network - Enterprise Acco	Dunt TEST MODE				() RS
etwork Settings				Save	Close
Electronic Order Routing Electronic Invoice R	outing Accelerated Payments Settlement	Data Deletion Criteria			
* Indicates a required field					
Set up early payments auto-acceptance rule					
EFT/Check Remittances					
Address †	City	State	Country/Region	Default	
Germany	Saarlouis	Saarland	Germany	No	
IBAN2 Test	Munchen	Bavaria	Germany	Yes	
L Edit Delete	Create				
Notifications					
Туре	Send notifications when			To email addresses (one required)	
Payment Profile	Send a notification when ren	ittance addresses and payment profiles are chang	ged.	* mabet.navas@vivoconsulting.com	
Payment Remittance	Send a notification when pay	ment remittances are undeliverable or their status	ses changed.	* mabel.navas@vivoconsulting.com	
		ment remittances or payment plans are received.			
Payment Remittance for Virtual Card	Send a notification when pay	ment remittances with virtual card are received.		* mabel.navas@vivoconsulting.com	
Payment Remittance Status Updates	Send a notification only whe	a payment remittance status changes to paid.		* mabel.navas@vivoconsulting.com	
r ayment remittance Status Opdates	Send a notification only whe	a payment remittance status changes to failed.		- -	



4. Click on the bubble to the left to an existing address and press Edit to update information

Business Network - Enterprise Account	DE				0 RS
etwork Settings				Save	Close
	ccelerated Payments Settlement	Data Deletion Criteria			
 Indicates a required field Set up early payments auto-acceptance rule 					
EFT/Check Remittances					
Address †	City	State	Country/Region	Default	
Germany	Saarlouis	Saarland	Germany	No	
O IBAN2 Test	Munchen	Bavaria	Germany	Yes	
L Edit Delete Create					
Notifications					
Туре	Send notifications when			To email addresses (one required)	
Payment Profile	Send a notification when	remittance addresses and payment profiles are changed	d.	mabel.navas@vivoconsulting.com	
Payment Remittance	Send a notification when	payment remittances are undeliverable or their statuses	s changed.	* mabel.navas@vivoconsulting.com	
	Send a notification when	a payment remittances or payment plans are received.			
Payment Remittance for Virtual Card	Send a notification when	payment remittances with virtual card are received.		* mabel.navas@vivoconsulting.com	
Payment Remittance Status Updates	Send a notification only	when a payment remittance status changes to paid.		* mabel.navas@vivoconsulting.com	
,	Send a notification only	when a payment remittance status changes to failed.			



5. Add/update your bank account information or address information choosing a payment method and filling all mandatory fields.

SAP Business Network - Enterprise Account TEST MODE	
Edit Remittance Address / Payment Info	OK Cancel
Edit your remittance address. Indicate your preferred payment method for the new address. There	n, update information for customers about payment methods you support. Review your information carefully, since customers use it to send you payments.
➢ Do not enter personal bank account information. Enter only corporate bank details.	
* Indicates a required field	
Remittance Address	
Address 1:*	BAN2 Test
Address 2:	
Postal Code:*	80312
City:*	Munchen
State:	Bavaria [DE-BY] V
Country/Region:*	Germany [DEU]
Contact:	Select contact 🗸
	Make this address default
	Factoring Service (i)
Remittance ID Assignment	
Customer † Remit	ttance ID
Nemak - TEST	
Include Bank Account Information in invoices.	
Payment Methods	
Preferred Payment Method: Wire V	


6. Click OK, then click Save.

7. Prior to submit invoice when supplier need to update bank details as per above process.

Initial Information Invoicing Allowed Actions (Video)

Nemak

Click on the icon to watch the video



Invoice header

Initially, information that will be already is PO number and address data from Nemak plant. Then, is important to enter Invoice number, Invoice date, Supplier tax id and to whom is remit the invoice.

Create Invoice		Update Save	Exit Next
▼ Invoice Header		* Indicates required field	Add to Header +
Summary			
Purchase Order: Invoice #:*	[Subtotal: \$48,589.80 USD Total Tax: \$0.00 USD Total Gross Amount: \$48,589.80 USD	View/Edit Addresses
Invoice Date: *	9 Nov 2022	Total Net Amount: \$48,589.80 USD Amount Due: \$48,589.80 USD	
Service Description:		Suparaara	
Supplier Tax ID:		Summary	
Remit To	4305 South Taylor Drive 🗸		
	Sheboygan, WI United States Nemak Mexico S.A.		
	García NL Mexico		

Nemak



<u>Tax</u>

For "Tax" is important to define if PO has same Tax for different items in case that exist or if they have the same to simplify process. That is the meaning of options "Header level tax" or "Line level tax" - recommendation is to use Line Level TAX for Europe



In the part of category, you will select option of Sales Tax depending on your language. In case you want to specify Tax rate, need to enter in the field "Rate (%)", then the amount will be calculated according to that.

Certain countries need to enter a description to mention which kind of operation is result, for that purpose exist the field of description, is free text, there is no option to customized.

Also, can be enter location and just in certain cases that tax percentage is zero, in some countries you need to enter a reason why this zero tax apply.



<u>Shipping</u>

For shipping, means if those additional cost will be at header or line level.



Payment term

In payment term, normally is enter in two ways. Defined by PO.



When vendors create its invoice, they will not be able to change Payment terms just add a comment regarding this. Payment terms are taken from Purchase Order, according what was agreed between Purchasing and Supplier



Payment Term

Discount or Penalty Term(days): 45 Percentage(%): 0.000

Additional fields

In this part is enter additional information that want to share in the invoice, like referring which number do we have from them, or which number do they have from us or a reference to identify easily their invoices.

Additional Fields					
Supplier Account ID #:					
Customer Reference:					
Supplier Reference:					
Payment Note:					
	Nemak Testing Supplier 2 CA - TEST	Custor	ner: Nemak Mexico S.A.	Additional	View/Edit Addresses
	Alabama, AL United States	e.	García NL Mexico	Fields	
Bill From:	Nemak Testing Supplier 2 CA - TEST				View/Edit Addresses
	Alabama, AL United States				
Customer VAT					
Customer VAT/Tax ID:	NEM-790312D81				
Company Code:					

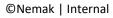
Nemak

Supplier VAT / Customer VAT

Information about supplier VAT and Customer VAT are very important. They represent if invoice is legal or not. They must be on invoice.

To be able to not enter each time on invoice, Supplier VAT can be entered in the profile by each supplier.

Supplier VAT		Customer VAT	
Supplier VAT/Tax ID:	DEU12345	Customer VAT/Tax ID:	PL9372362922
Supplier Commercial Identifier:]	
Supplier Commercial Credentials:			
Company Code:	NPOL		
A Document attachmen	nts are not allowed for this country.		





Finally in the bottom of document appear next buttons, if you want to complete, you select <u>"Next"</u> or in other case you can just <u>"Save"</u> to complete later specific invoice. In case you find some error on invoice, can select <u>"Exit"</u> and then select option to not save.

Add to Header 🔻							
Aud to freduce V							
			Update	Save	Exit	Ne	ext

Invoicing Create Invoice Sections

kin	e Items								LLIDE DETTS LLIDES	Inden TI Previously Fully Invoiced
Insert	Line Item Options	Tax Category:	VAT	Ship	ping Documents Special H	Aandling Discount				Add to Included Lines
	No.	Include	Туре	Part # Description		Customer Part #	Quantity	Unit	Unit Price	Subtotal
	10	•	MATERIAL	MP Perfil 6063 Co	ontaminado	F45L	20,0	KGM	\$2,429,49 USD	\$48,589.80 USD
	Receipt Details		Rece	ipt#: 5008947963		Receipt Lin	e#: 1			
	Pricing Details		Price Unit:*	GM	7	Price Unit Quantity:	1,000			
			Unit Conversion:*	(Description:				
	Tax		Category:* W	AT N	2	Taxable Amoun	\$48,589.80 USD		Line Ite	Remove
			Location:			Rate(%	:			
			Description:			Tax Amoun	E			
			Regime:	`		Exempt Detai	i (no value) 🗸			
		Date	e Of Pre-Payment:	83		Date Of Supply	9 Nov 2022	88		
-			Law Reference:			Triangula	r Transaction	- 10		

Invoicing Create an Invoice – Header Level

Fill out the requested information on the Create Invoice form.

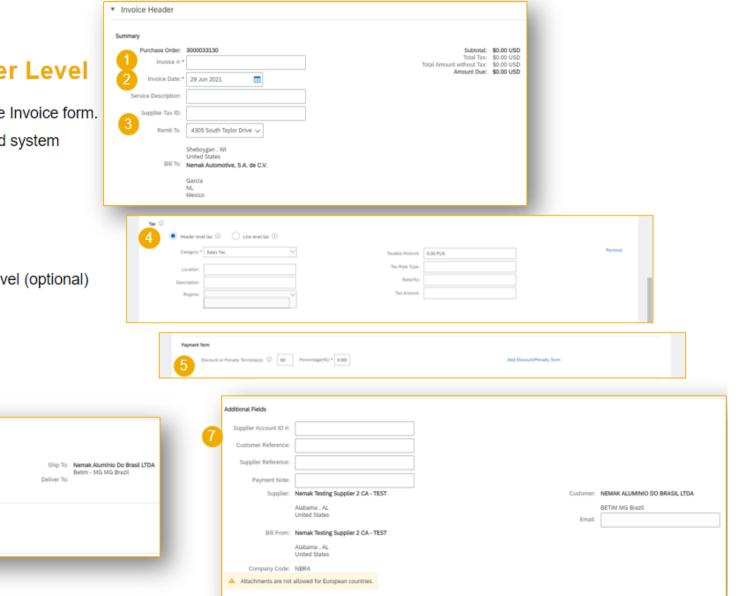
- 1. Invoice number generated by your back-end system
- 2. Invoice date
- 3. Supplier Tax ID and Remit To
- 4. TAX header-line
- 5. Review your payment terms
- 6. Add shipping costs at header or line-item level (optional)
- 7. Any additional fields (if deemed necessary)

Discount or Penalty Term(days): 28 Percentage(%): 0.000

Ship From: Nemak Testing Supplier 2 CA - TEST

Alabama , AL

United States





Shipping

Payment Term

5a Feira após 28 dias



Adding more info or other information that is required to complement invoice

In next screen can be shown that in the top of document appear "Add to header" comment that is enter more information that is required by business.

 Invoice Header 				* Indicates required field	Add to Header 🔻
Summary					Tax Shipping Cost
Purchase Order:	7700775927	Subtotal: Total Tax:	0.00 PLN		Shipping Documents
Invoice #:*	Invoice #:*	Total Gross Amount: Total Net Amount:	:: 0.00 PLN :: 0.00 PLN		Special Handling
Invoice Date:*	4 May 2022	Amount Due:			Discount
Service Description:					Comment

Adding shipping document

This is to enter delivery note id, delivery date or packing slip id.

Shipping Documents		
Packing Slip ID:	Delivery Note ID:	Remove
Packing Slip Date:	Delivery Note Date:	



Adding additional reference documents and dates.

In this part can be enter more information about delivery and dates in case is necessary.

Additional Reference Docun	nents And Dates			
Dispatch Advice ID:		Proof of Delivery Date:	Î	Remove
Receiving Advice ID:		Actual Delivery Date:		
Receiving Advice Date:		Goods Positioning Date:		
Transport Document ID:		Goods Positioning Start Date:		
Proof of Delivery ID:		Goods Positioning End Date:		

Add special handling

Special handling exists also in position level. This would be more in a general way to allocate cost that is not possible to do individually or by item level.

Amount:	3
Description:	

Add shipping cost and Shipping Tax

Shipping cost exist also in position level. This would be more in a general way to allocate cost that is not possible to do individually or by item level.

To add shipping cost to the invoice is needed to select "Shipping Cost" at header level and Shipping Cost section will be added:

Create Invoice		Update Save Exit Next	Shipping	
 Invoice Header 	1	* Indicates required field Add to Header •	Header level shipping C Line level shipping Line level shipping Ship From: Nemak Testing Supplier CA VIM - TEST Poland Poland Ship To: NEMAK Wernigerode Casting GmbH & Co Wernigerode 15	View/Edit Addresses
Summary		Shipping Cost Shipping Tax	Greater Poland Germany Poland Deliver To:	
	PbS6lasqlcqb6Ugo Total Tax: 38.00 EUR Total Gross Amount: 238.00 EUR Total Net Amount: 238.00 EUR	Shipping Documents Special Handling	Shipping Cost	
Invoice Date:* Service Description:	19 Feb 2024 📰 Amount Due: 238.00 EUR	Discount Payment Term	Shipping Arrount: Shipping Date:	Remove
Supplier Tax ID:	815493491	Additional Reference Documents and Dates Attachment	Shipping Tax	
Remit To	IBANZ Test \checkmark			
Bill To:	Munchen Barvaia Germany Wennigerode Casting GmbH & Co. KG			
	15 Germany			

Then to add shipping tax to the shipping cost is needed to select "Shipping Tax" at header level, new section will be added:

Create Invoice		Update Save Exit Next	Shipping Cost	2	
			Shipping Amount:	Shipping Date:	Remove
▼ Invoice Header		* Indicates required field Add to Header •	Shipping Tax Category:* 19% VAT / VAT 19%	Taxable Amount: *	Remove
Summary		Shipping Tax Shipping Documents	Location:	Tax Rate Type:	
Purchase Order: 7700970961 Invoice #:* Pb56lasqlcqb6Ugo	Subtotal: 200.00 EUR Total Tax: 38.00 EUR Total Gross Amount: 238.00 EUR	Special Handling Discount	Description: VAT 19%	Rate(%): 19	
Invoice Date:* 19 Feb 2024	Total Net Amount: 238.00 EUR Amount Due: 238.00 EUR	Payment Term	Regime:	Tax Amount:	
Service Description: Supplier Tax ID: 815493491		Additional Reference Documents and Dates Attachment	Date Of Pre-Payment:	Exempt Detail: (no value) V Date Of Supply: 19 Feb 2024	
Remit To IBAN2 Test ~			Law Reference:	Triangular Transaction	
Munchen Bavaria Germany					
Bill To: Nemak Wernigerode Casting GmbH & Co. KG Wernigerode 15 Germany					

Note: Tax rates will be selectable from a list previously configured by business.





Invoicing Create an Invoice – Adding unplanned costs or additional information (1 of 2)

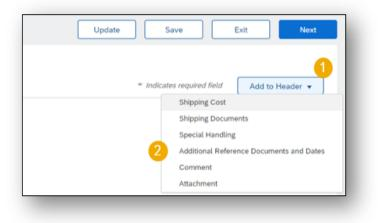
In order to add unplanned costs or additional information to an invoice, please follow these steps:

- 1. Click on Add to Header or Add to Line Item
- 2. Chose the type of costs or additional information to be added

Fill out the required information on the next screen

Please add comments if needed

More information on unplanned costs and additional information follow on the next slide



Invoicing

Create an Invoice – Adding unplanned costs or additional information (2 of 2)

Add Shipping Document: you can add delivery note ID, delivery date or packing slip ID

Shipping Documents		
Packing Slip ID:	Delivery Note ID:	Remove
Packing Slip Date:	Delivery Note Date:	

Add Additional Reference Documents and Dates: you can add more information regarding delivery and dates.

Additional Reference Documents And Dates									
Dispatch Advice ID:		Proof of Delivery Date:		Remove					
Receiving Advice ID:		Actual Delivery Date:							
Receiving Advice Date:	11	Goods Positioning Date:	m						
Transport Document ID:		Goods Positioning Start Date:							
Proof of Delivery ID:		Goods Positioning End Date:							

Add **Special Handling**: Special handling exists also in position level. This would be more in a general way to allocate cost that is not possible to do individually or by item level.

Special H	andling			
	Amount:			Remove
	Description:			
		ĥ	5	





Invoicing Create an Invoice – Adding taxes

On the Line Items section:

- 1. Click on the **Tax Category** checkbox
- 2. Select Sales Tax and click Add to Included Lines
- 3. The Tax section will appear
- 4. Enter **Tax Rate (%)** and the amount to be billed will appear based on the percentage entered.

Lin	Line Items								
Inser	Insert Line Item Options 2 1 Tax Category: Sales Tax Shipping Documents Special Handling Discount Add to Included Lines								2 Add to Included Lines
[
	Тах	Category:	Sales Tax	V		Taxable Amount	\$48,589.80 USD		Remove
	3	Location:				4 Rate(%)			
		Description:				Tax Amount			
		Regime:							



In case that the tax proposal is incorrect or should be changed to zero, follow these steps:

- 1. Click on the Tax Category and change it to VAT
- 2. Modify the **Tax Rate (%)**
- 3. Choose the Exempt Detail (Zero Rated or Exempt)
- 4. Enter Date of Supply
- 5. Enter the Law Reference (e.g. Inter-community)

Tax Category	* VAT V	Taxable Amount:	\$48,589.80 USD	Remove
Location		Rate(%):]
Description		Tax Amount:		
Regime		Exempt Detail:	(no value) 🗸	
Date Of Pre-Paymen		Date Of Supply:	9 Nov 2022	
Law Reference		Triangular Tr	ransaction	

Once the information is updated the Tax Amount would be reflected in the Summary Section:

Summary			
Purchase Order:		Subtotal: \$48,589.80 USD Total Tax: \$0.00 USD	View/Edit Addresse
Invoice #:*		Total Gross Amount: \$48,589.80 USD Total Net Amount: \$48,589.80 USD	
Invoice Date:*	9 Nov 2022	Amount Due: \$48,589.80 USD	
Service Description:			
Supplier Tax ID:			
Remit To	4305 South Taylor Drive 🗸		
	Sheboygan, WI United States		
	Nemak Mexico S.A.		
	García NL		
	Mexico		



PO was using ERS at item level.

ine Items								Hide Item	Details 📰
Line # No. Schedule Lines	Part # / Description	Туре	Return	Qty (Unit)	Need By	Unit Price	Subtotal	Tax	
10 1		Material Invoicing not possible		5.000 (SER)	30 Sep 2022	\$1,000.00 USD	\$5,000.00 USD	\$0.00 USD	Summary
ine Items	nore line items. Click on the line ite							Hide Item	Details 🗰
ine Items	Part # / Description	Type	Return	Qty (Unit)	Need By	Unit Price	Subtotal	Hide Item Tax	Details 🎫
ine Items			Return	Qty (Unit) 5.000 (SER)	Need By 30 Sep 2022	Unit Price \$1,000.00 USD	Subtotal \$5,000.00 USD		Details

How to solve, request to Purchasing team of Nemak to adjust item level to deactivate "ERS" on invoice tab. Then, you as supplier will be capable to generate your invoice.

Depending on supplier group, if you have Invoice with ASN, then application would allow you if you already made "Create Ship notice", if is with Good reception, you need to wait when Nemak make good reception of inbound delivery. In case you are an "integrated supplier" you are skip from this scenario.





Partial delivery / Partial invoice

In case that you as supplier cannot deliver completely Purchase order and you will provide partially, the procedure once you complete is following:

- 1. You access to your Ariba account and go to analyze your orders; there you will see status of each order.
- 2. Once you identify, the order that was partially deliver or shipped and that application show as partially received or shipped, means that Nemak already made good reception of your shipment or is in progress.

Order Number	Customer	Amount	Date 🤟	Order Status	Amount Invoiced	Actions
7700852642	Nemak - TEST	\$5,000.00 USD	Sep 22, 2022	Partially Received		000
4501509255	Nemak - TEST	\$128,000.00 USD	Sep 22, 2022	New		000
4501509253	Nemak - TEST	\$12,800.00 USD	Sep 22, 2022	Partially Invoiced	\$128.00 USD	000
4501509254	Nemak - TEST	\$12,800.00 USD	Sep 22, 2022	New		000
7700852623	Nemak - TEST	€57.70 EUR	Sep 15, 2022	Partially Received		000
7700852622	Nemak - TEST	\$300.00 USD	Sep 15, 2022	Confirmed		000



Also, can be select button to "Track order" and next screen can show data.

\sim		\sim				
\bigcirc –		- 🕗	(\vee)	(v)		
Order created	Orde	er confirmed	Order partially shipped	Order partially received	Order partially shipped	
🕒 Sep 23, 2022	3:03 PM 🕒 🤤	Sep 23, 2022 3:03 PM	🕒 Sep 23, 2022 3:05 PM	🕒 Sep 23, 2022 3:08 PM	🕒 Sep 23, 2022 3:08 PM	
7700852644		CO-2644	N-2644-1	5009491034	SN-2644-2	
					View history $ \sim $	
Tracking informatio	on					
Tracking information	on Planned deliver	y date	Estimated arrival date	Planned shipping da	te Execution status	Action
			Estimated arrival date	Planned shipping da Sep 24, 2022 12:00		Action



3. Then, you select the order with status "Partially Received / Partially Shipped" or in your local language.

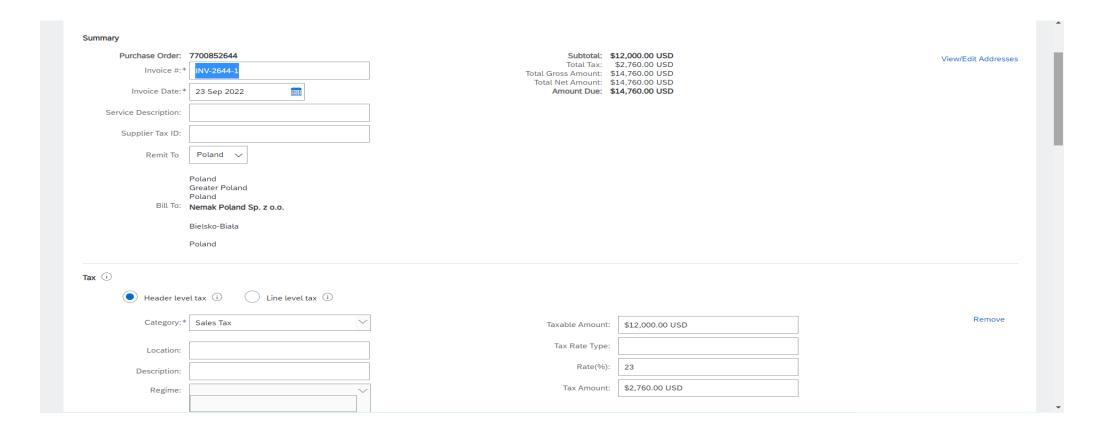
Purchase Order: 7700852642		Done
Create Order Confirmation 🔻	Create Invoice 🔻	± 🖶
Order Detail Order History		
Nemak Innovative Lightweightling		
From: Customer Nemak Poland Sp. z o.o. Komorowicka-53 43-300 Bielsko-Biata Poland Phone: +48 () +48 33 8135160	To: Nemak Testing Supplier CA VIM - TEST Günther GmbH 90563 Poland Greater Poland Poland Phone: Fax:	Purchase Order (Partially Received) 7700852642 Amount: 55,000.00 USD Version: 1 Track Order
Nemak		
Innovative Lightweighting From: Customer Nemak Poland Sp. z o.o. Komorowicka-53 43-300 Bielsko-Biata Poland Phone: +48 () +48 33 8135160 Fax:	To: Nemak Testing Supplier CA VIM - TEST Günther GmbH 90563 Poland Greater Poland Poland Phone: Fax: Email: magdalena.sanchez@nemak.com	Purchase Order (Partially Shipped) 7700852644 Amount: \$156,000.00 USD Version: 1 Track Order

4. Will appear next screen that you will select "Create invoice" button that will provide 3 options, in this case is select "Standard invoice"

Purchase Order: 7700852642		Done
Create Order Confirmation 🔻	Create Invoice 🔻	<u>↓</u> @
	Standard Invoice	
Order Detail Order History	Credit Memo	
	Line-Item Credit Memo	



5. Appear new information to fulfill invoice data. Minimum data as invoice number and rate can be entered to continue selecting items partially delivered.





6.- In case you want to fulfill data of Shipping or additional data, you can enter or continue

	Nemak Testing Supplier CA VIM - TEST Poland Greater Poland Poland	Ship To: Nemak Poland Sp. z o.o. Bietsko-Biata St.5 Poland Deliver To:	View/Edit Addresse
dditional Fields Supplier Account ID #: Customer Reference:			
Supplier Reference: Payment Note:	Cermany ~	Customer: Nemak Poland Sp. z o.o.	View/Edit Addresse
	Germany Germany Germany	Bielsko-Biała Poland Email:	
Bill From:	Nemak Testing Supplier CA VIM - TEST Poland Greater Poland		View/Edit Addresse

7. Then will appear information about VAT and to select item that want to invoice and then select button for "Next"

Supplier VAT			Customer VAT				
Supplier VAT/Tax ID:	DEU12345		Customer VAT/Tax ID:	PL9372362922			
Supplier Commercial Identifier:							
Supplier Commercial Credentials:							
Company Code:		h					
A Document attachment	nts are not allowed for this country.						
Add to Header 🔻							
Line Items						1 Line Items, 1 Ind	luded, 0 Previously Fully Invoiced
Insert Line Item Options	Tax Category:	Ship	ping Documents Sp	ecial Handling	Discount		Add to Included Lines
No. Inclu	ude Type Part #	Description	Cu	stomer Part #	Quantity	Unit Unit	Price Subtotal
10 💿	MATERIAL	SWITCH,TOGGLE,BNS819B02R12611210	,BALLUFF 000	000000000332327	100.(EA \$120.00	USD \$12,000.00 USD
Receipt Details	Receipt #:	5009491034		Receipt Line #: 1			
Pricing Details	Price Unit:*	EA	Р	Price Unit Quantity:* 1			



8.- Once is done, appear next screen to "Submit" and is done.

reate Invoice			Previous Save	Submit Exit
Confirm and submit this document. It will be electronically signe country is:Poland. If you want your invoices to be stored in the / Standard Invoice				
Invoice Number: INV-2644-1 Invoice Date: Friday 23 Sep Original Purchase Order: 7700852644 Receipt: 5009491034	2022 3:16 PM GMT-05:00	Subtotal: Total Tax: Total Gross Amount: Total Net Amount: Amount Due:	\$12,000.00 USD \$2,760.00 USD \$14,760.00 USD \$14,760.00 USD \$14,760.00 USD	
REMIT TO: Nemak Testing Supplier CA VIM - TEST Postal Address: Poland 12345 Poland Greater Poland Poland Remit To ID: 40011632	BILL TO: Nemak Poland Sp. z o.o. Postal Address: Komorowicka-53 43-300 Bielsko-Biała Poland Address ID: NPOL Phone : +48 () +48 33 8135160		SUPPLIER: Germany Postal Address: Germany GmbH 90563 Germany Germany	



Appear then fields to enter tax rate and amount to be billed and system will propose amount in base of percentage.

e Items								2 Line I	Items, 2 Included,	0 Previously Fully Invoi
Line Item Options	s V Tax Ca	tegory:	Sales Tax	→ S	hipping Documents	Special Handling	Discount			Add to Included Lines
No. I	Include	Туре	Part #	Description		Customer Part #	Quantity	Unit	Unit Price	Subtotal
10		MATERIAL		SWITCH,TOGGLE,BNS819B02R1261	1210,BALLUFF	0000000000332327	100	EA	\$120.00 USD	\$12,000.00 USD
Pricing Details	S		Price Unit: *	EA		Price Unit Quantity:*	1			
		Unit	Conversion: *	1		Description:				
Тах			Category:*	Sales Tax	\sim	Taxable Amount:	\$12,000.00 USD			Remov
			Location:			Rate(%):	23			
		I	Description:			Tax Amount:	\$2,760.00 USD			
			Regime:		\sim					



In case tax proposal is incorrect or should be change into zero tax please follow next steps. This exercise considers item level.

Line Items			2 LIT	ne items, 2 incluaea	, υ Ρτενιουςιγ καιιγ Ιηνοιcea
Insert Line Item Options Image: Tax Category: VAT	Shipping	Documents Special Handling	Discount		Add to Included Lines
No. Include Type Part #	Description	Customer Part #	Quantity Unit	Unit Price	Subtotal
10 MATERIAL	SWITCH,TOGGLE,BNS819B02R12611210,BA	LLUFF 0000000000332327	280 EA	\$120.00 USD	\$33,600.00 USD
Pricing Details Price Unit:*	EA	Price Unit Quantity:*	1		
Unit Conversion:*	1	Description:			
Tax					Remove
Tax Category:*	VAT	Taxable Amount:	\$33,600.00 USD		
Location:		Rate(%):	0		
Description:		Tax Amount:	\$0.00 USD		
Regime:		Exempt Detail:	Zero Rated 🗸		
Date Of Pre-Payment:		Date Of Supply:	3 Nov 2022		
Law Reference:		Triangular T	ansaction		



Finally, will appear in the header amount taxable.

Create Invoice			Update Save	Exit Next
▼ Invoice Header			* Indicates required field	Add to Header 🔻
Summary Purchase Order: Invoice #:* Invoice Date:*	INV-2644-2	Total Tax: Total Gross Amount: Total Net Amount:		View/Edit Addresses

Other action that can happen is in case is needed to attach files, please select add to Header \rightarrow Attachment for PDF file.

10 💿	MATERIAL	SWITCH,TOGGLE,BNS819B02R1261121	0,BALLUFF 0000000000332327	50 EA \$120.0	00 USD \$6,000.00 USD
Pricing Details	Price Unit: *	EA	Price Unit Quantity:*	1]
	Unit Conversion:*	1	Description:]
Тах	Category:*	VAT 🗸	Taxable Amount:	\$6,000.00 USD	Remove
	Location:	Poland	Rate(%):	0	
	Description:	Intra-community	Tax Amount:	\$0.00 USD	
	Regime:	`	Exempt Detail:	Zero Rated 🗸	
	Date Of Pre-Payment:	m	Date Of Supply:	3 Nov 2022	
	Law Reference:	Intra-community	Triangular T	ransaction	
	The total size of all attachme	nts cannot exceed 10MB			Remove
Attachments	Seleccionar archivo Ningu				



In there you select button to choose file

Lav	w Reference: Intra-community		Triangular Transaction	
	of all attachments cannot exceed 10M	IB dd Attachment	Remove	Ľ

Click on Add Attachment button.

		Date Of Pre-Payment: Law Reference:	Intra-community	Date Of Supply: 3 Triangular Trans	Nov 2022		L
	Attachments	The total size of all attachmo Seleccionar archivo AL01				Remove	ľ
Now a	appear file	and then c	ontinue process.				
		Date Of Pre-Payment: Law Reference:	Intra-community	Date Of Supply: 3 Triangular Trans	Nov 2022		
		The total size of all attachme Seleccionar archivo Ning				Remove	ł.
	Attachments	Name		Size (bytes)	Content Type		
	Autoriments	AL0100504629.pdf		496230	application/pdf		
		L Delete					

IMPORTANT: Only PDF attachments are permitted.



In case tax proposal is to Add tax on Domestic Freight charges

Tax : Here just select relevant tax code

Insert Li	ine Item Options	Tax Categ	gory: 19% VAT / VJ		Shippin	Documents Special Handling Discount				Add to Included Lines
	No.	Include	Туре	Part #	Description	Customer Part #	Quantity	Unit	Unit Price	Subtotal
\checkmark	10		MATERIAL		13932001 Physio UV 50 Spra	/ 000000000713252	10	EA	360.00 EUR	3,600.00 EUR
	Pricing Details		Price Unit: Unit Conversion:			Price Unit Quantity: Description:	1			
	Тах		Category: *	19% VAT / VJ	\sim	Taxable Amount:	3,600.00 EUR			Remove
			Location:			Tax Rate Type:				
			Description:	VJ		Rate(%):	19			
			Regime:			Tax Amount:	684.00 EUR			
						Exempt Detail:	(no value) 🗸			
			Date Of Pre-Payment:			Date Of Supply:	5 Oct 2023			
			Law Reference:			Triangular T	Fransaction			

Line-Item Allowances and Charges : On Line -item allowance and changes , there are 2 options available "Add Tax " and " Remove".

Line Item Allowances and Charges	Service Code:*	FRB1	\vee	Description:	Freight (Value)	Add Tax
	Start Date:	iii		End Date:		Remove
	Charge:	Amount 🗸		32.60 EUR		
	carrierSh	inmentID:]		



For Instance, if supplier wants to add tax on FRB1(Fright), just select "Add Tax" option Following Screen appear with list of fields

Line Item Allowances and Charges	Service Code:* Start Date: Charge:	FRB1		~	Description End Date 32.60 EUR		Add Tax Remove
	Tax Catego	ory:*	19% VAT / VJ		Taxable Amount:	32.60 EUR	Remove
	Locati Descripti		L/V		Tax Rate Type: Rate(%):	19	
	Regir	me:			Tax Amount: Exempt Detail:	6.19 EUR (no value) ~	
	Date Of I Paym Law Referer	ent:			Date Of St	upply: 5 Oct 2023	

NB: Please enter Taxable amount same as "FRB1" amount. (For more information, please refer the above Line-Item Allowances and Charges screen print).

Line Item Allowances and Charges Start Date:	B1 ~	Description: Freight (Value) End Date:	Add Tax Remove	Previous Save Submit	Exit	click on Submit
Charge: An	nount 🗸	32.60 EUR		Create Invoice		Previous Save Submit Exit
Tax Category:*	* 19% VAT / VJ 🗸	Taxable Amount: 32.60 EUR Tax Rate Type:	Remove	Confirm and submit this document. It will be electronically signed according to the countries of origin and destination of invo If you want your invoices to be stored in the SAP Business Network long term document archiving, you can subscribe to an a	ice. This transaction qualifies as Domestic Trade. The document rchiving service. Note that you will also be able to archive old in	It's originating country is:Germany. The document's destination country is:Germany. nvoices once you subscribe to the archiving service.
Location: Description:		Rate(%): 19 Tax Amount: 6.19 EUR		Standard Invoice		
Regime:		Exempt Detail: (no value) V		Invoice Number: 7700853615 Invoice Date: Thursday 5 Oct 2023 9:03 PM GMT+01:00 Original Purchase Order: 7700853615	Subtotal: Total Tax: Total Charges:	3,600.00 EUR 690.19 EUR 32.00 EUR
Date Of Pre- Payment: Law Reference:		Date Of Supply: 5 Oct 2023			Total Amount without Tax: Amount Due:	3,632.60 EUR 4,322.79 EUR

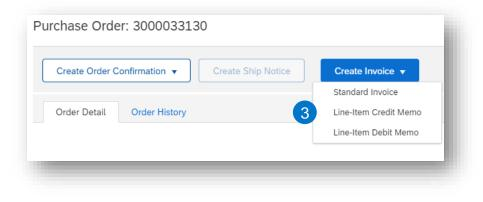
Create a line-item Credit/Debit Memo



You can create a line-item credit memo or a line-item debit memo.

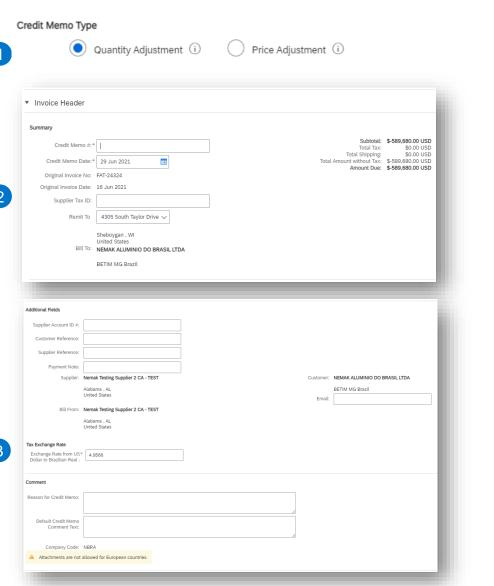
From the Workbench:

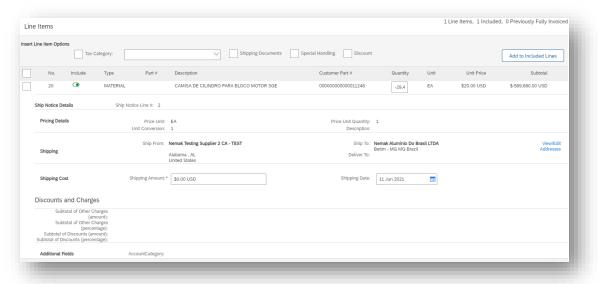
- 1. Select **Invoices** tile.
- 2. Identify the right document (invoiced or partially invoiced) and click the purchase **order number**.
- 3. Select an action.
- 4. Chose which invoice to create the debit/credit memo from.



Invo	voices (1)											=
	Invoice #	Customer	Reference	Submit Method	Origin	Self Billing	Source Doc	Date ↓	Amount		Routing Status (i)	Invoice Status (i)
4 C	INVBRA-001	Nemak - TEST	4200136363	Online	Supplier	No	Order	10 Jun 2021	\$589,680.00	USD	Acknowledged	Sent
Ļ	Create Line-	Item Credit Memo	Create Line-Ite	em Debit Memo	Edit	Сору	Create	Non-PO Invoice				
										-		

Create a line-item Credit Memo





Fill out the requested information on the Create line-item credit memo

- 1. Select quantity adjustment or price adjustment
- 2. Credit memo header

4

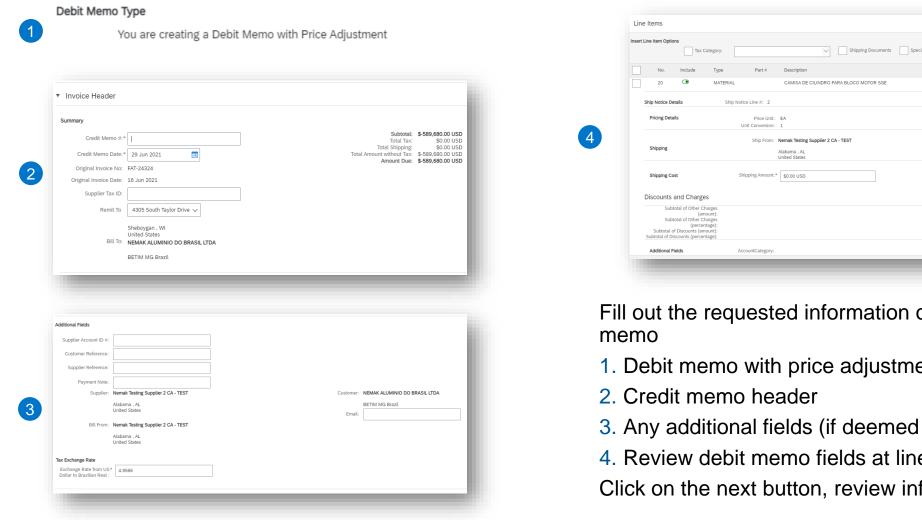
- 3. Any additional fields (if deemed necessary), please use the comments section
- 4. Review credit memo fields at line level

Click on the next button, review information and submit.

Remark - When the invoice is rejected and credit memo needs to be issued – invoice status in Ariba won't be changed



Create a line-item Debit Memo – not valid for Europe



rt Line Item Options						
Tax Category:		Shipping Documents	Special Handling Discount			Add to Included Li
No. Include Type	Part #	Description	Customer Part #	Quantity Unit	Unit Price	Subtotal
20 CO MATERI	AL	CAMISA DE CILINDRO PARA BLOCO MOTOR SGE	0000000000011248	-29,4 EA	\$20.00 USD	\$-589,680.00 USD
Ship Notice Details Sh	ip Notice Line #: 2					
Pricing Details	Price Unit:	EA	Price Unit Quantity:	1		
	Unit Conversion:	1	Description:			
	Ship From:	Nemak Testing Supplier 2 CA - TEST	Ship To:	Nemak Alumínio Do Brasil LTDA		Vie
Shipping		Alabama , AL United States	Deliver To:	Betim - MG MG Brazil		Addi
Shipping Cost	Shipping Amount:	\$0.00 USD	Shipping Date:	11 Jun 2021		
Discounts and Charges						
Subtotal of Other Charges (amount):						
Subtotal of Other Charges (percentage);						
Subtotal of Discounts (amount): Subtotal of Discounts (percentage):						
Additional Fields	AccountCategory:					

Fill out the requested information on the Create line-item credit

- 1. Debit memo with price adjustment
- 3. Any additional fields (if deemed necessary)
- 4. Review debit memo fields at line level

Click on the next button, review information and submit.

Nemak

Remittances

Nemak

Fro	m the Hom	epage:			0		SAP	Business No	etwork 🔻 En	terprise Accou	int			
1.	Click Wor	kbench.					Home	Enablemen	nt 🕛 Workbe	nch Plan	ning ∨	Orders 🗸		
2.	Select the	Remittances t	ile.						-	-		-		
3.	Use filter	s to identify the	righ	t documen	t.			0			_			
4.		sults will appear customize the vi		ick config ı	ıre		8 red invoices	² \$ 1.49 _{Remittanc}	9 K USD	\$ 0.0 U Early payment off	SD			
5.	Open the	remittance by c	icki	ng its num	ber.	Ültim	nos 31 días	Últimos 31 d	lias	Próximos 90 días				
0					0						_			
		3		Customers Select or type selection Reference number Type selection	75 9	Transaction # Type Input Status All	~	Date Range Last 31 days Routing status All	v v	Payment Date Select date range Min amount Max a		Method All		~
														<u>لوم</u> م
		Transaction	Custo	omer	Payment Date	Account ID	Method	Reference Number	Gross	Discount	Adjustment	Net	Status	Routing Status
<u>0</u>	- 5	Z.20210616.770020Q12	Nema	ak - TEST	Jun 16, 202	***************4437	Other	7700200212	\$11.60 MXN	\$0.00 MXN	\$0.00 MXN	\$11.60 MXN	Paid	Sent
		Z.20210604.7700200202	Nema	ak - TEST	Jun 4, 2021	•••••9660	Other	7700200202	\$264.70 USD	\$0.00 USD	\$0.00 USD	\$264.70 USD	Paid	Sent
		Z.20210604.7700200201	Nema	ak - TEST	Jun 4, 2021	++++++4437	Other	7700200201	\$24,344.86 MXN	\$0.00 MXN	\$0.00 MXN	\$24,344.86 MXN	Paid	Sent

Schedule Payments

From the Homepage:

- 1. Click Workbench.
- 2. Select the Schedule Payments tile.
- 3. Use **filters** to identify the right document.
- 4. Search results will appear. Click **configure** button to customize the view.
- 5. Open the schedule payment by clicking its **number**.

ppear. Click configure the view.	\$ 38.5 K USD Scheduled payments	37 Invoices			
payment by clicking its	Próximos 90 días	Ültimos 31 días			
3 Customers Select or type selections Method All	Invoice number Type Selection Min amount Max amoun	Payment proposal ID Type selection Partial match Currency USD V	Payment date range Next 90 days	Status V	
Invoke Paymeet Proposal Customer INV E20001 5:002053062021001//EM/01MQ Namak - TEST TEST FACTURA 51002053062021001//EM/01MQ Namak - TEST TEST FACTURA 510020503062021001//EM/01MQ Namak - TEST TEST FACTURA 510020502021001//EM/01MQ Namak - TEST	Method Scheduled Payment Dat Other Sep 16, 2021 Other Sep 9, 2021 Other Aug 24, 2025	te 🕹 Settlement Date Remaining Days Jun 4, 2021 78 71 55	Amount Due Status \$24,344,65 M00i Faid \$500,00 USD Scheduled \$14,832,00 USD Scheduled	Early Pay Status Not Eigible Not Eigible Not Eigible	

Business Network - Enterprise Account

Planning 🗸

Orders ~

Enablement 1 Workbench

SAP

Home

2



Schedule Payments – Review Payments



After accessing the scheduled payment, you will be able to view:

- 1. Expected settlement date
- 2. Total invoice amount
- 3. Status
- 4. Corresponding invoice

Image: Sep 16, 2021 Total Invoice amount Sep 16, 2021 Intel Invoice amount Stat, 344.86 MXN Image: Pryment timeline and Intory Visitory Intel Invoice amount Stat, 344.86 MXN Intel Invoice amount Paid Intel Invoice amount Not Eligible Intel Invoice amount Stat, 344.86 MXN Image: Pryment timeline and Intory Visitory Intel Invoice amount Visitory Intel Invoice amount Visitory Image: Pryment timeline and Intory Visitory Intel Invoice amount Visitory Intel Invoice amount Visitory Image: Pryment timeline and Intory Visitory Intel Invoice amount Visitory Intel Invoice amount Visitory Intel Invoice amount Visitory Image: Pryment timeline and Intory Intol Intory Intel Invoice amount Visitory Intel Invoice amount Visitory Intel Invoice amount Visitory Image: Pryment method Other Invoice amount Intel Invoice amount Visitory Intel Invoice amount Visitory Intel Invoice amount Visitory Intel Invoice amount Visitory Image: Pryment method Other Invoice amount Visitory Intel Invoice amount Visitory Intel Invoice Amount Visitory Intel Invoice Amount Visitory	Scheduled payment:51032053062021001NEMKNMQ						
Sep 16, 2021 S	(i) Your customer sent a remittance	document related to this scheduled payment to yo	J.				
Payment details Total tax adjustment N/A Vg Tax category Tax docation Tax amount Tax adjustment V4 \$3,357.91 MXN N/A Customer Immoice Scheduled payment Immoice Nemak - TEST 1002053062021001NEMIXINMQ \$24,344.86 MXN Additional information Payment method Payment company code		Z	3				
Invoice Invoice Scheduled payment Invoice amount Tax adjustment Nemak - TEST INV E20001 51032053062021001NEMINING 524,344.86 MXN Additional information Payment method Paying company code	Details Payment timeline and his	istory History					<u>*</u>
V4 \$3,357.91 MXN N/A Customer Invoice Invoice Invoice Settlement amount Nemak - TEST 1 MV E2001 51032053062021001NEMKNMQ \$24,344.86 MXN \$24,344.86 MXN Additional information Fayment method Paying company code Settlement amount	Payment details					Total tax adjustment	
Nemak - TEST INV E2001 51032053062021001NEMKNIMQ 524,344.86 MXN Additional information							
Additional information Payment method Paying company code	Customer	Invoice	Scheduled payment		Invoice an	nount	Settlement amount
Payment method Paying company code	Nemak - TEST	4 INV E20001	51032053062021001NEMKNMQ		\$24,344.86	MXN	\$24,344.86 MXN
	Additional information						

INDEX BY COUNTRY



- For better navigation click on the country to go to its specifications:
 - General Country Rules
 - Slovakia
 - ➢ Poland
 - Austria
 - Czech Republic
 - ➤ Spain
 - Germany
 - ➤ <u>Hungary</u>
 - ➤ Useful Links

General Country Rules



- Depending on which country you are, is relevant to know which fields would be mandatory and Nemak provide this information to support legal requirements from each country.
- □ Just as a reference, in any Country minimum required (This information is done inside Ariba):
 - Name
 - Address
 - Supplier VAT ID
 - Bank details.
- □ Information of Invoice number, invoice date and Purchase order number is also required and is considered as mandatory fields.
- Information about customer comes from PO is received, so need to validate that info about name, address and Customer VAT ID is complete.





For this Country is require also from supplier information field Supplier Tax ID that is mentioned in page 18. Also is need supplier commercial identifier that is shown in page 18. For customer data is need Customer Tax ID and customer commercial identifier (this also need to be fulfilled in PO)

For tax purposes is also required to enter information in description that is mentioned in page 35 (law reference field). For Slovakia is required to enter any of these options that would be in their local language and is a free text field:

Reverse charge system Intra-community delivery Triangulation rule No VAT taxable





Need conversion as well into EUR currency in case vendor is from other country that don't use this currency. Suppliers need to provide exchange rate for this conversion. Ariba propose one. Suppliers need to check if is the one valid.

For tax purposes is also required to enter information in description that is mentioned in page 35 (law reference field). Is required to enter any of these options that would be in their local language and is a free text field:

- Reverse charge system
- Intra-community delivery
- Triangulation rule
- No VAT taxable
- > IBAN2 on invoice required for Poland for documents in euro where VAT is recalculated into PLN
- 1. Ensure that the header comment exists if not please added manually from the header menu using "Comment" option.

SAP Business Network - Enterprise Account		0
Create Invoice	Update	Save Exit Next
▼ Invoice Header Summary Purchase Order: 7700853258 Invoice Bi* 3258 Invoice Date:* 12 Jun 2023 Service Description: Remit To Germany ∨ Saariouis Saariouis Germany		* Indicates required field Add to Header • Shipping Cost Shipping Tax Shipping Documents Special Handling Allowance Charge Additional Reference Documents and Dates Commiss Attachment
Bill To: Nemak Poland Sp. z o.o.		





2. Vendor will need to fill second field with his IBAN2 for international payments from Poland

	Comment	
Connert		ments:
Comments	Co	ments.
Defadi Inoka Commuti		l. l
	Default Invoice C	mment IBAN2 I
		Text:
		12

Information about Payment Split – needs to be chosen by supplier by invoice creation





In the case of Austria is important to add delivery date/service delivery date.

Need conversion as well into EUR currency in case vendor is from other country that don't use this currency. Suppliers need to provide exchange rate for this conversion. Ariba propose one. Suppliers need to check if is the one valid.

For tax purposes is also required to enter information in description that is mentioned in page 35 (law reference field). Is required to enter any of these options that would be in their local language and is a free text field:

- Reverse charge system
- Intra-community delivery
- Triangulation rule
- No VAT taxable

CZECH REPUBLIC

Payment reference filed

val Fields				
plier Account ID #:				
stomer Reference:				
upplier Reference:				
Payment Note:	PAYMENT NOTE FOR CZ PAYMEN	NT REFERE		
Supplier:	Valeo výměníky tepla s.r.o. TEST - TEST		Customer:	Nemak Czech Republic s.r.o.
	Žebrák			Posta Most 1
	Prague	4		Czech Republic
	Czech Republic		Email:	
Bitt From:	Valeo výměníky tepla s.r.o. TEST - TEST			
	Zebrak			
	Prague Czech Republic			







During Ship Notice Creation, the field **Packing Slip** needs to be fulfilled to have delivery note number available on the invoice.

Ship Notice Header	
•	
SHIPPING	
SHIPPING	

During Invoice creation, we strongly recommend Supplier to following steps.

- Supplier to select "Add to Header"
- Supplier to select /click on "Shipping Documents".

* Indicates required field







> By doing these steps , system automatically brings following 2 fields in Ariba Invoice Layout.

Shipping Documents		
Packing Slip ID:	Delivery Note ID:	
Packing Slip Date:	 Delivery Note Date:	

During invoice creation, we strongly recommend to enter same of value of Packing slip ID entered in ASN in following 2 fields so that these 2 fields values appear in Ariba Invoice PDF.

Shipping Documents			
Packing Slip ID:	SPAINDELNOTE1234	Delivery Note ID:	SPAINDELNOTE1234
Packing Slip Date:		Delivery Note Date:	





No further information is required.





In Progress





- Ariba Network Hot Issues and FAQs https://connect.ariba.com/anfaq.htm
- Ariba Cloud Statistics and Network Notifications- http://trust.ariba.com
- SAP Ariba Discovery <u>https://www.ariba.com/ariba-network/ariba-network-for-suppliers/selling-on-ariba-network/sap-ariba-discovery</u>
- Ariba Network Overview https://www.ariba.com/ariba-network/ariba-network-for-suppliers/fulfillment-on-ariba-network

Nemak Innovative Lightweighting